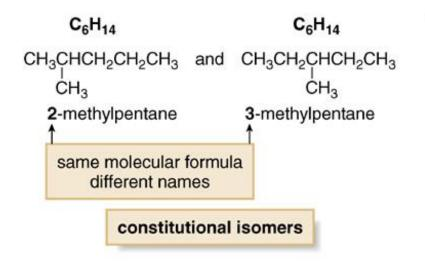
# Stereochemistry - Chirality

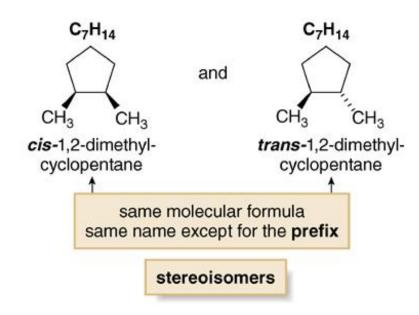
Chapter 5
Organic Chemistry, 8th Edition
John E. McMurry

#### **Isomerism**

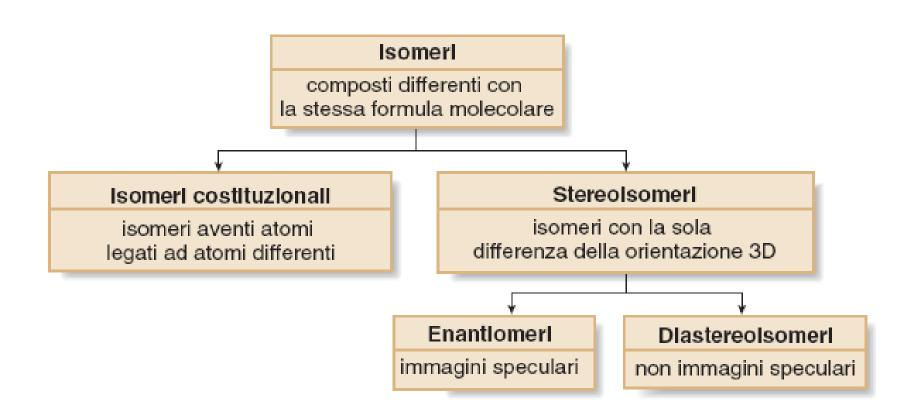
- The two major classes of isomers are constitutional isomers and stereoisomers.
  - Constitutional/structural isomers have different IUPAC names, different physical and chemical properties, and may have different functional groups.
  - Stereoisomers differ only in the way the atoms are oriented in space. They have identical IUPAC names (except for a prefix like cis or trans). They always have the same functional group(s).
- A particular three-dimensional arrangement is called a configuration. Stereoisomers differ in configuration.

#### Stereoisomers



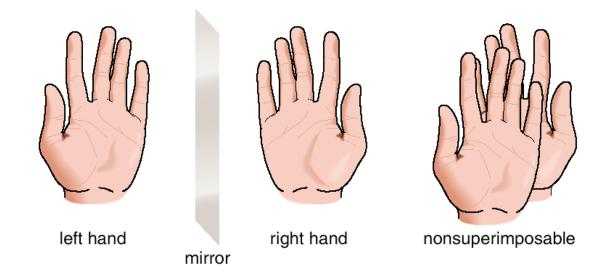


#### Stereoisomers



# Chirality

- Every object has a mirror image: mirror images may or may not be superimposable.
- Some molecules are like hands. Left and right hands are mirror images, but they are not identical, or superimposable.

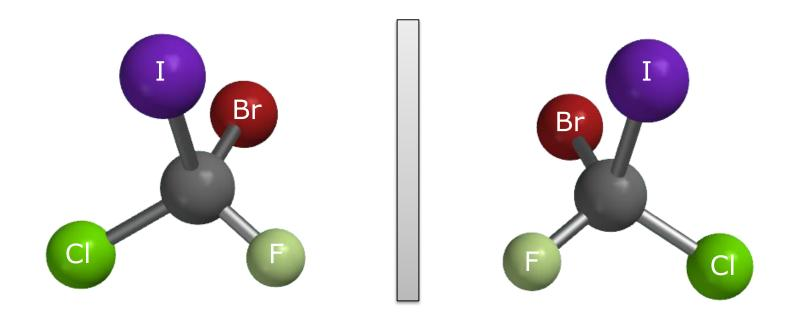


A molecule (or object) that is not superimposable on its mirror image is said to be chiral.

# Chirality

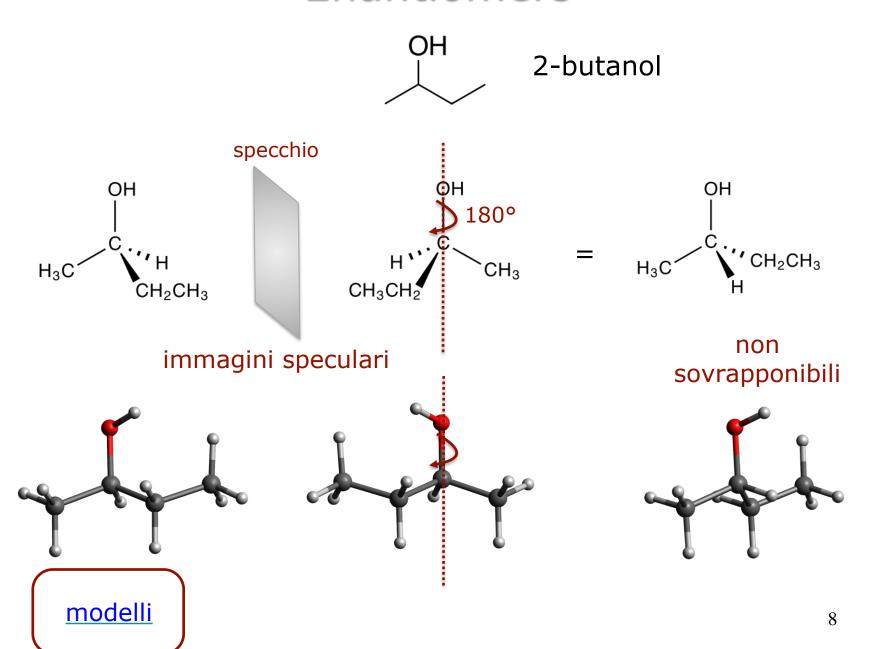


# Enantiomers of bromo-chloro-fluoro-iodometahane

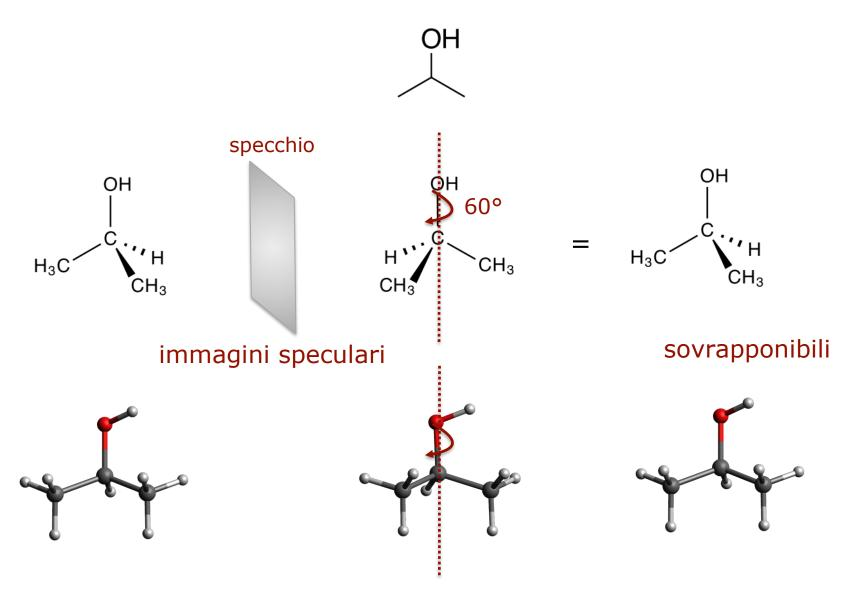




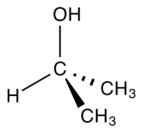
#### **Enantiomers**



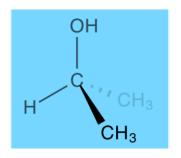
#### Chiral and Achiral Molecules

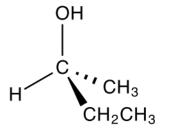


# Chirality and Symmetry



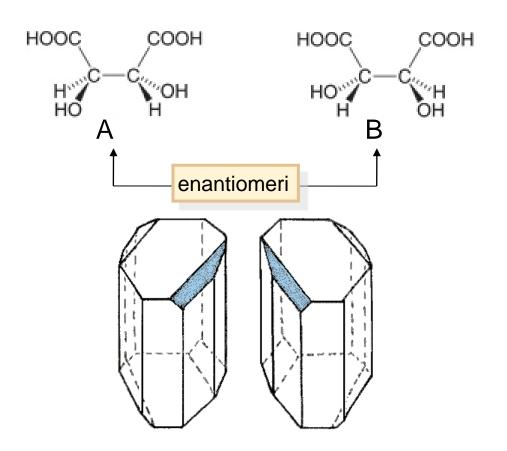
has a symmetry plane: achiral





has no symmetry plane chiral

#### Tartaric acid

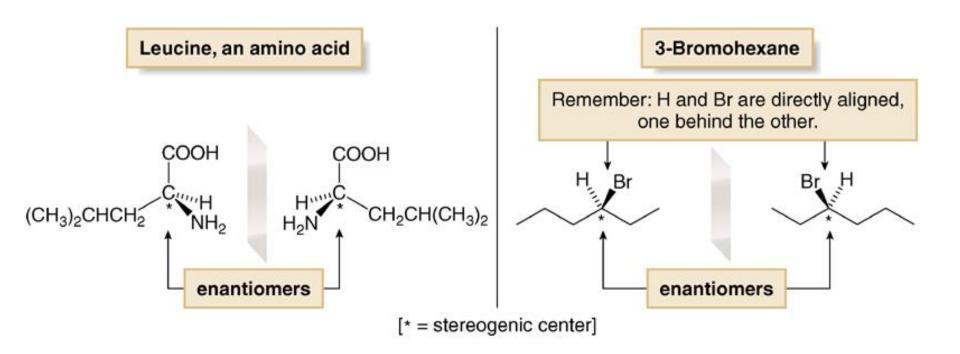


#### Louis Pasteur



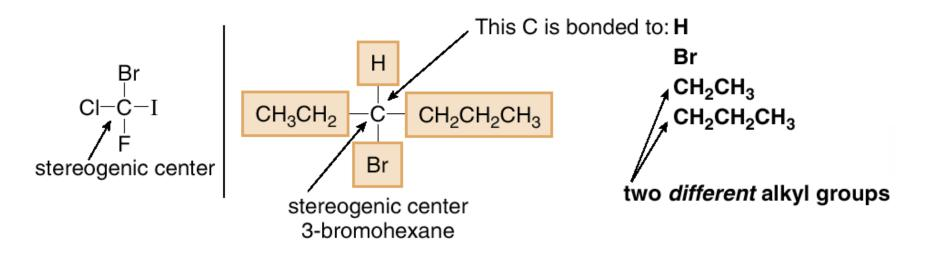


#### Stereogenic Centers

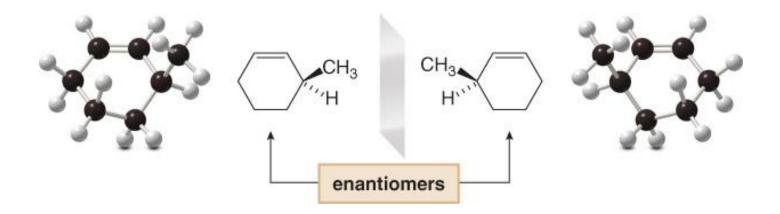


#### Stereogenic Centers

- To locate a stereogenic center, examine each tetrahedral carbon atom in a molecule, and look at the four groups—not the four atoms—bonded to it.
- Always omit from consideration all C atoms that cannot be tetrahedral stereogenic centers. These include
  - CH<sub>2</sub> and CH<sub>3</sub> groups
  - Any sp or sp<sup>2</sup> hybridized C



# **Cyclic Compounds**



# Cahn-Ingold-Prelog System R,S Nomenclature

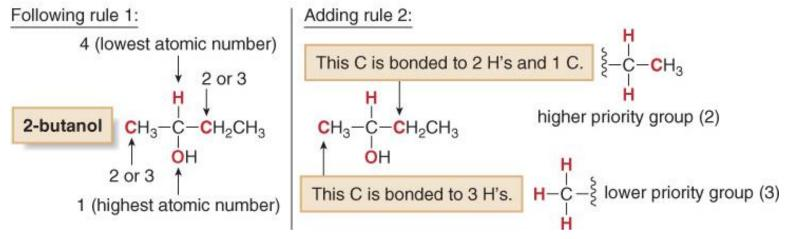
- Naming enantiomers with the prefixes R or S is called the Cahn-Ingold-Prelog system.
- Priority rule 1. The atom of highest atomic number gets the highest priority (1).
  - I>Br>Cl>S>P>Si>F>O>N>C>H

$$4 \longrightarrow H$$
  
 $3 \longrightarrow F-C-Br \longleftarrow 1$   
 $2 \longrightarrow CI$ 

# Cahn-Ingold-Prelog System R,S Nomenclature

 Priority rule 2. If two atoms on a stereogenic center are the same, assign priority based on the atomic number of the atoms bonded to these atoms. One atom of higher atomic number determines the higher priority.

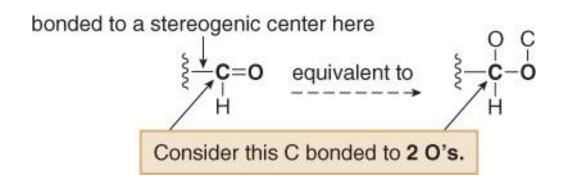
$$-CH_{2}CI>-CH_{2}OH>-CH_{2}NH_{2}>-CH_{2}CH_{3}>-CH_{3}$$
 $H_{3}C$ 
 $H_{3}C$ 
 $H_{3}C$ 
 $H_{3}C$ 
 $H_{3}C$ 
 $H_{3}C$ 
 $H_{3}C$ 
 $H_{3}C$ 
 $H_{3}C$ 



 Priority rule 3. If two isotopes are bonded to the stereogenic center, assign priorities in order of decreasing mass number. Thus, in comparing the three isotopes of hydrogen, the order of priorities is:

Mass number		Priority	
T (tritium)	3 (1 proton + 2 neutrons)	1	
D (deuterium)	2 (1 proton + 1 neutron)	2	
H (hydrogen)	1 (1 proton)	3	

• Priority rule 4. To assign a priority to an atom that is part of a multiple bond, treat a multiply bonded atom as an equivalent number of singly bonded atoms. For example, the C of a C=O is considered to be bonded to two O atoms.



#### How To

#### Assign R or S to a Stereogenic Center

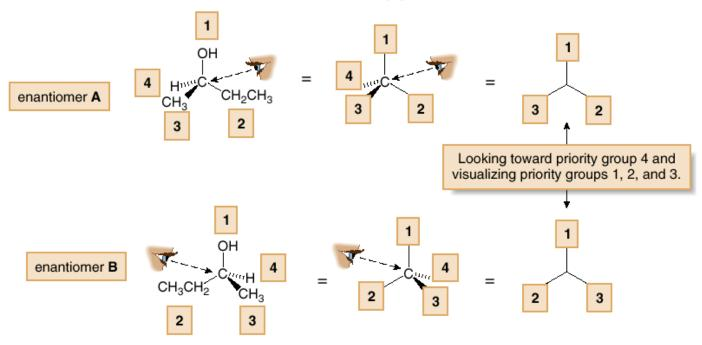
Example Label each enantiomer as R or S.

Step [1] Assign priorities from 1 to 4 to each group bonded to the stereogenic center.

• The priorities for the four groups around the stereogenic center in 2-butanol were given in Rule 2, on page 172.

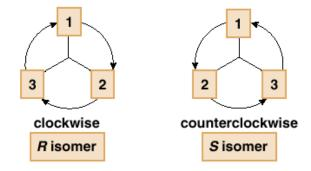
#### How To, continued . . .

- Step [2] Orient the molecule with the lowest priority group (4) back (on a dash), and visualize the relative positions of the remaining three groups (priorities 1, 2, and 3).
  - For each enantiomer of 2-butanol, look toward the lowest priority group, drawn behind the plane, down the C-H bond.

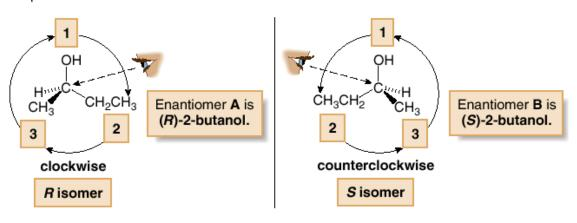


#### Step [3] Trace a circle from priority group $1 \rightarrow 2 \rightarrow 3$ .

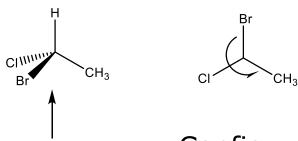
- If tracing the circle goes in the clockwise direction—to the right from the noon position—the isomer is named R.
- If tracing the circle goes in the counterclockwise direction—to the left from the noon position—the isomer is named S.



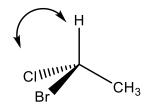
• The letters R or S precede the IUPAC name of the molecule. For the enantiomers of 2-butanol:



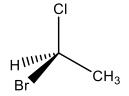
#### Assegnare la configurazione

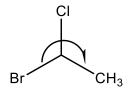


#### Configurazione S



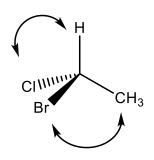
osservatore

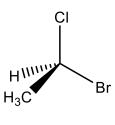


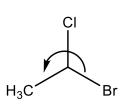


Con 1 scambio di sostituenti la configurazione si inverte!

Uno scambio di sostituenti Configurazione R







Con 2 scambi di sostituenti la configurazione resta quella originale!

Due scambi di sostituenti: Configurazione S

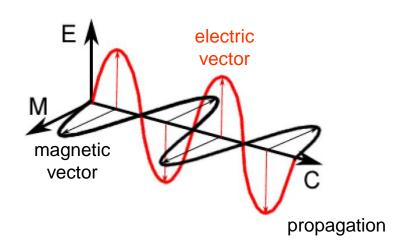
#### Determinare le configurazioni

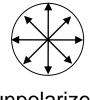
benzil penicillina

# Chirality and Symmetry

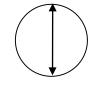
- In general, a molecule with no stereogenic centers will not be chiral.
- With one stereogenic center, a molecule will always be chiral.
- With two or more stereogenic centers, a molecule may or may not be chiral.
- Achiral molecules usually contain a plane of symmetry but chiral molecules do not.
- A plane of symmetry is a mirror plane that cuts the molecule in half, so that one half of the molecule is a reflection of the other half.

- The physical properties of two enantiomers are identical except for how they interact with plane-polarized light.
- In ordinary light the electric vector oscillates in all planes perpendicular to the propagation direction.
- In plane polarized light the vector oscillates in a single plane.
   Polarized light is obtained with a polarizer.





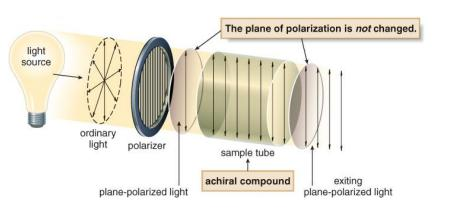
unpolarized light



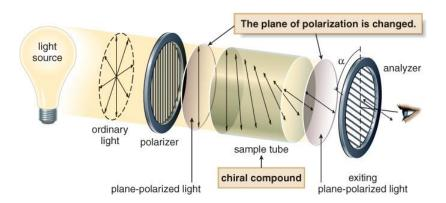
plane-polarized light

- In a polarimeter polarized light travels through a sample tube containing an organic compound.
- With achiral compounds, the light that exits the sample tube remains unchanged.
   A compound that does not change the plane of polarized light is said to be optically inactive.
- Enantiomers of a chiral compound rotate the plane of the polarized light. They are optically active

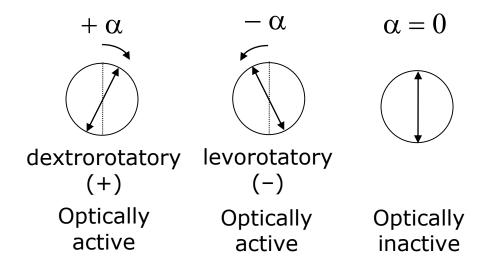
#### optically inactive



#### optically active



• Two enantiomers rotate plane-polarized light to an equal extent but in opposite directions.



 No relationship exists between R and S prefixes and the (+) and (-) designations that indicate optical rotation.

$$H_2N$$
 COOH  $H_2N$  COOH  $(S)$ -(-)

31

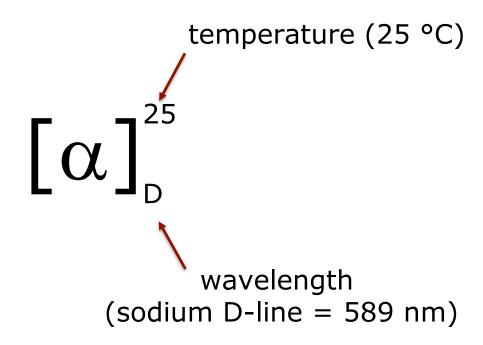
- Specific rotation is a standardized physical constant for the amount that a chiral compound rotates plane-polarized light.
- Specific rotation  $[\alpha]$  is defined using a specific sample tube length (I, in dm), concentration (c in g/mL; for pure liquids c = d), temperature (generally 20 or 25  $^{0}$ C) and wavelength (generally 589 nm).

```
\alpha = observed rotation (°)

l = length of sample tube (dm)

c = concentration (g/ml)
```

```
dm = decimeter
1 dm = 10 cm
```



#### Racemic Mixtures

 An equal amount of two enantiomers is called a racemic mixture or a racemate. A racemic mixture is optically inactive. Because two enantiomers rotate plane-polarized light to an equal extent but in opposite directions, the rotations cancel, and no rotation is observed.

Property	(+) Enantiomer	(-) Enantiomer	Racemic mixture
melting point	ident	may be different	
boiling point	identical		may be (slightly) different
optical rotation	+ α	- α	0

# **Optical Purity**

 Enantiomeric excess (optical purity) is a measurement of how much one enantiomer is present in excess of the racemic mixture.

ee = % of one enantiomer - % of the other enantiomer.

• The enantiomeric excess can also be calculated if the specific rotation  $[\alpha]$  of a mixture and the specific rotation  $[\alpha]$  of a pure enantiomer are known.

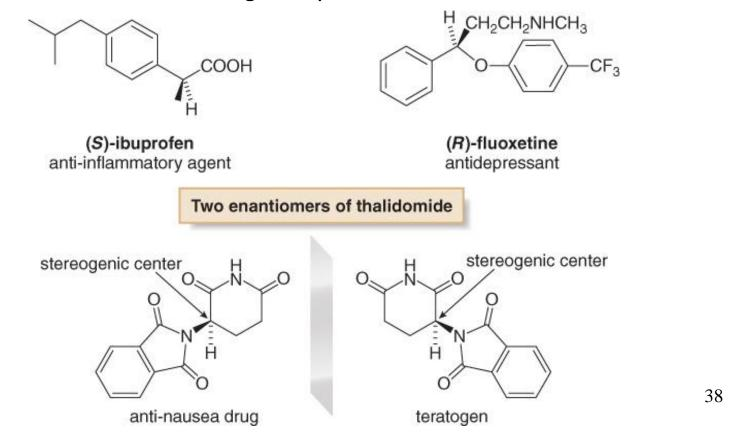
 $ee = ([\alpha] \text{ mixture}/[\alpha] \text{ pure enantiomer}) \times 100.$ 

#### **Enantiomeric Eccess**

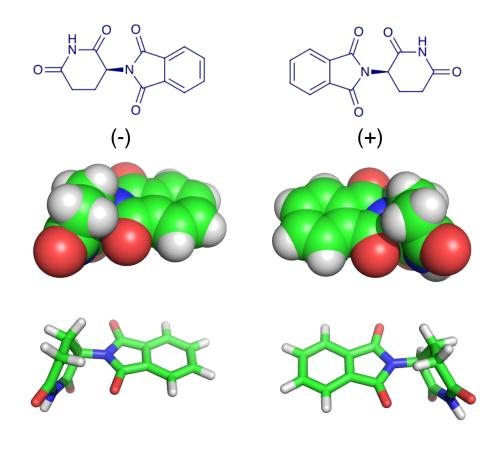
$$100\%$$
 (+)  $0\%$  (-) singolo e.e. =  $100\%$   $50\%$  (+)  $50\%$  (-) miscela racemica  $6.6. = 90\%$   $95\%$  (+)  $5\%$  (-) miscela  $6.6. = 90\%$   $6.6. = 90\%$   $6.6. = 90\%$   $6.6. = 90\%$   $6.6. = 90\%$   $6.6. = 90\%$ 

#### Chemical Properties of Enantiomers

- Two enantiomers have exactly the same chemical properties except for their reaction with chiral non-racemic reagents.
- Many drugs are chiral and often must react with a chiral receptor or chiral enzyme to be effective. One enantiomer of a drug may effectively treat a disease whereas its mirror image may be ineffective or toxic.



#### **Thalidomide**



sedative

inhibits angiogenesis teratogenic if taken between 20-42 weeks of pregnancy modelli

1953: discovered in Germany

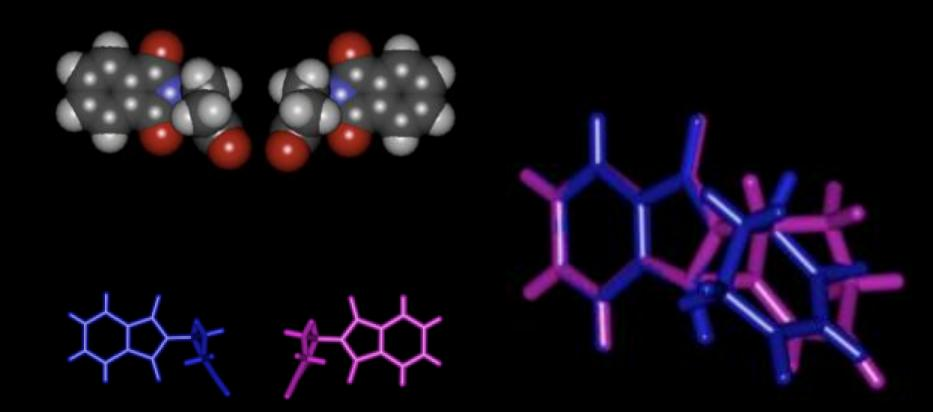
1957: commercialised as over-thecounter drug

1957-1961: widely used against morning sickness in pregnant women

1957-1960: abnormal incidence of phocomelia.
10.000 - 20.000 cases worldwide.
50% mortality

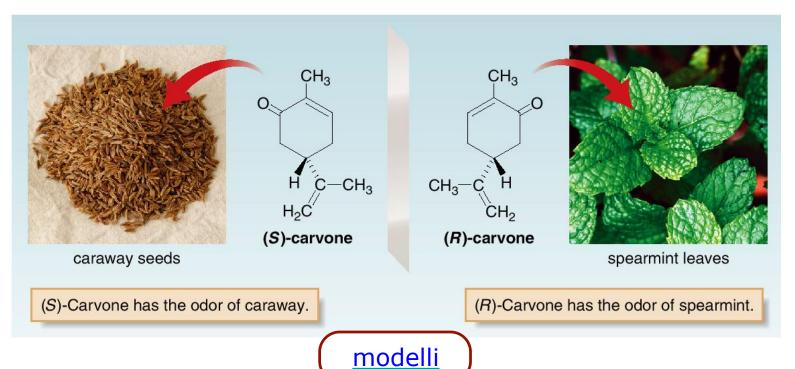
1961-1962: withdrawn from the market

# Thalidomide

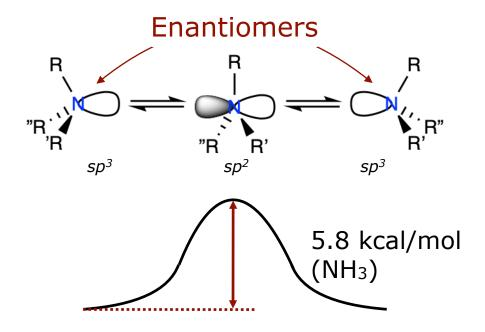


## Chemical Properties of Enantiomers

- Research suggests that the odor of a particular molecule is determined more by its shape than by the presence of a particular functional group.
- Because enantiomers interact with chiral smell receptors, some enantiomers have different odours.

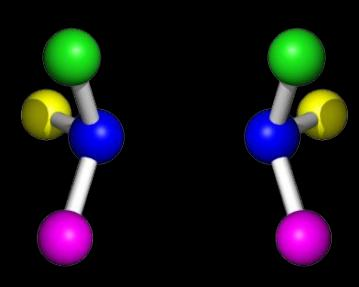


### **Amines are Achiral**



Amines are achiral because the barrier for interconversion of the enantiomers is low.

# Pyramidal Inversion of Amines



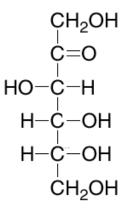
Ammonia Inversion

### Stereogenic Centers

 Larger organic molecules can have two, three or even hundreds of stereogenic centers.

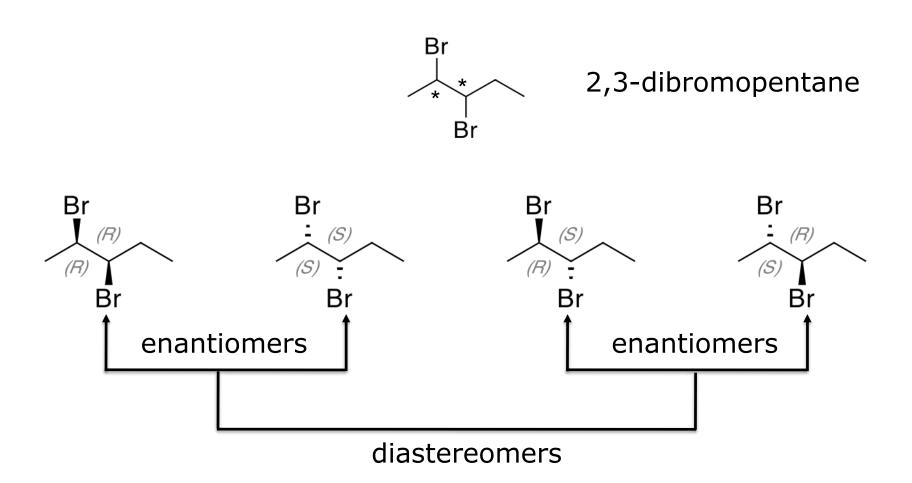
$$\begin{array}{c} CH_3 \\ -CH_2-C-C-C-CH_2N(CH_3)_2 \\ O \\ O \\ CH_3CH_2 \\ \end{array}$$

propoxyphene Trade name: Darvon (analgesic)

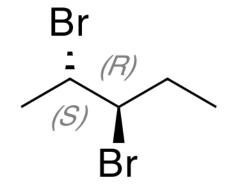


fructose (a simple sugar)

### Stereogenic Centers



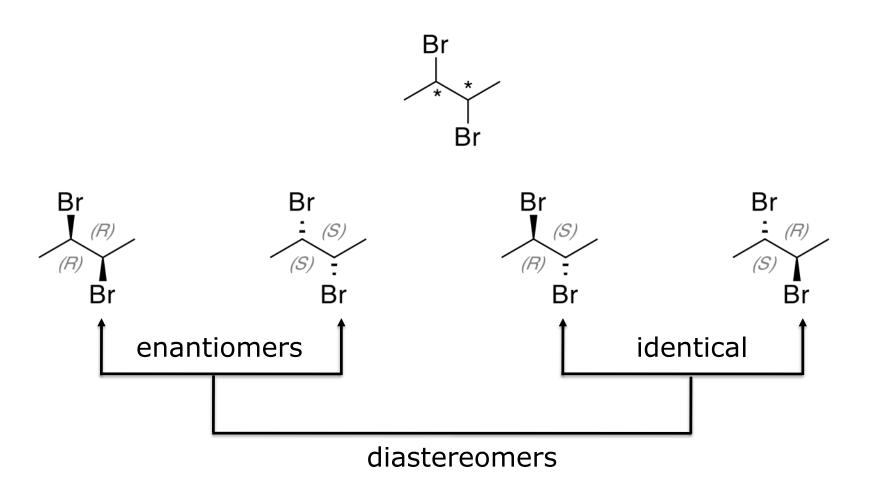
 When a compound has more than one stereogenic center, R and S configurations must be assigned to each of them.



(2S,3R)-2,3-dibromopentane

In general: n stereogenic centers  $\Rightarrow$  2<sup>n</sup> stereoisomers

### Meso Compounds

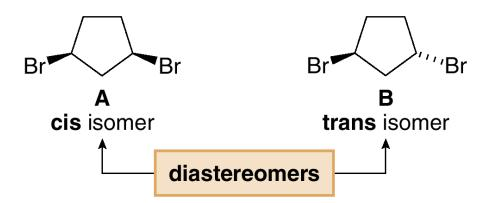


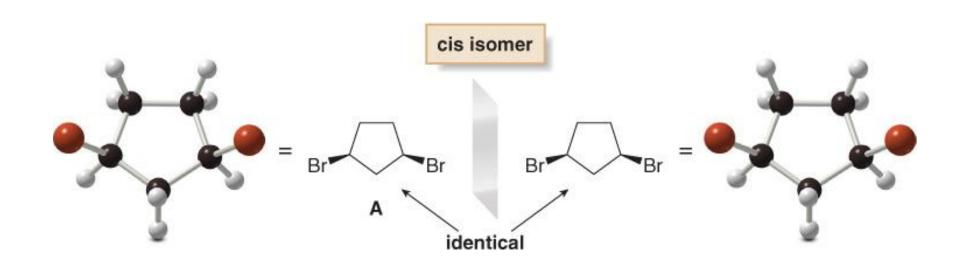
### Meso Compounds

 Meso compounds contain a plane of symmetry, and are achiral.

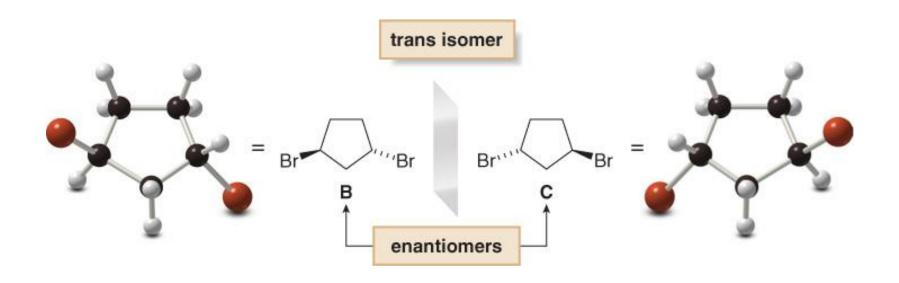
 Consider 1,3-dibromocyclopentane. Since it has two stereogenic centers, it has a maximum of four stereoisomers.

• cis isomer (A) and trans isomer (B) are stereoisomers but not mirror images.



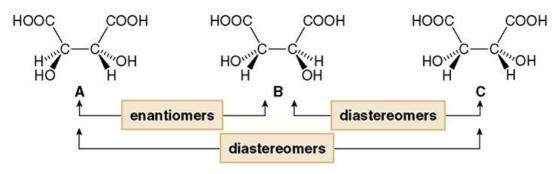


• The cis isomer is superimposable on its mirror image, making the images identical. Thus, A is an achiral meso compound.



 The trans isomer is not superimposable on its mirror image, labeled C, making B and C different compounds. B and C are enantiomers.

• Diastereomers have different physical properties, and therefore can be separated by common physical techniques.



Property	Α	В	С	A + B (1:1)
melting point (°C)	171	171	146	206
solubility (g/100 mL H <sub>2</sub> O)	139	139	125	139
[α]	+13	-13	0	0
R,S designation	R,R	S,S	R,S	_
d,l designation	d	l	none	d,l

- The physical properties of A and B differ from their diastereomer C.
- The physical properties of a racemic mixture of A and B (last column) can also differ from either enantiomer and diastereomer C.
- C is an achiral meso compound, so it is optically inactive;  $[\alpha] = 0$ .

## More About Stereochemistry

ChemTube3D - Stereochemistry