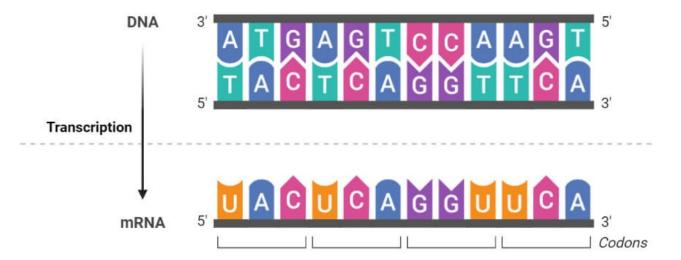
Prof. Sabrina Pricl

Lesson 11 DNA transcription

DNA Transcription (RNA Synthesis)



- DNA (gene) transcription is a process that produces an mRNA from a DNA template
- The process takes place in the cell nucleus
- Two major difference with DNA replication
 - RNA uses U instead of T
 - Only 1 DNA template strand is used: the BOTTOM strand

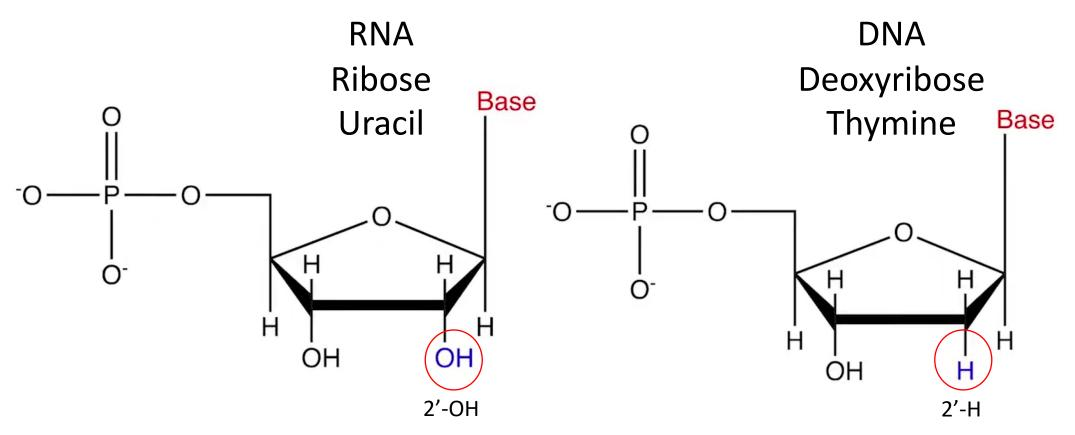
$$5' - - - - 3' \rightarrow$$
 non-template strand
 $3' + + + + + 5' \rightarrow$ template strand

1. DNA strands separate

2. mRNA is transcribed (copied) from the DNA template strand

- 3. mRNA transcribed strand leaves the DNA template strand
- 4. DNA template and non-template strands base-pair again

• The transcribed 5'xxxxx3' mRNA strand = same as DNA non-template strand (with U in place of T)



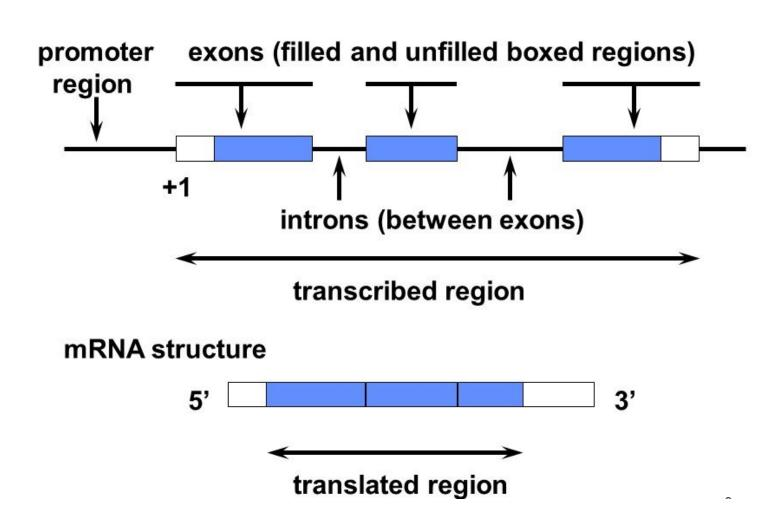
- The transcribed 5'xxxxx3' mRNA strand = same as DNA non-template strand (with U in place of T)
- The 2'-OH on ribose is a reactive group
 - Makes RNA substantially more reactive (hydrolysis) = less stable than DNA
- This is why DNA (a double stranded nucleic acid) is a better genetic storage material than RNA (usually a single stranded nucleic acid)

Locating the file to be transcribed

- Only 2% of DNA contains the codes for proteins
 - We are still figuring our what are the functions of the other 98%
 - Much of it seems to be involved in regulating how the information in DNA is used
- When a cell needs to build a protein, it must recognize the gene for that protein among all other genes
- Cells recognize a specific gene by its PROMOTER
 - A unique sequence on DNA that is located at the beginning of the gene to be expressed

Promoters

- In eukaryotes, promoters have variable sequences
- Yet, 20% eukaryotic promoters contain a common sequence:
 TATAAA
- This is called a
 TATA box

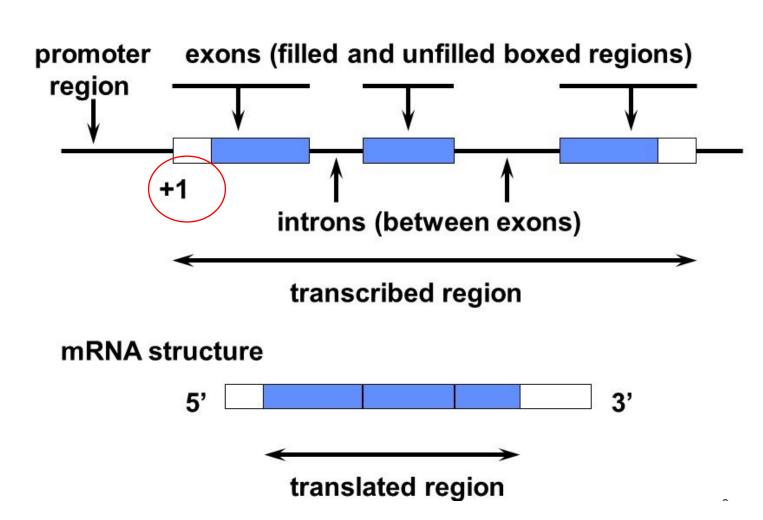


Promoters

- In eukaryotes, promoters have variable sequences
- Yet, 20% eukaryotic promoters contain a common sequence:

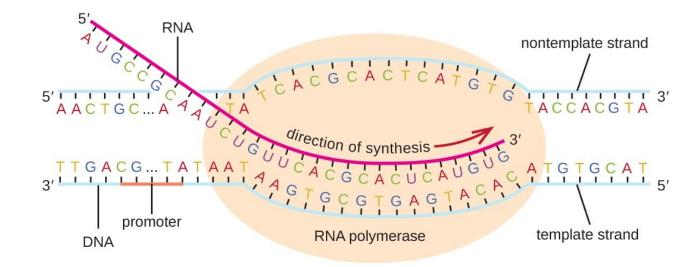
TATAAA

- This is called a TATA box
- The TATA box is located near the site where transcription begins
 - called +1 site



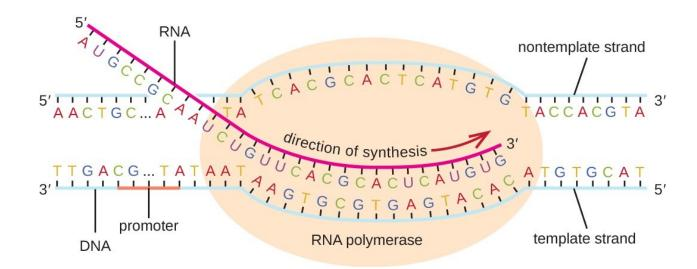
RNA polymerase – the transcription master

- The enzymes that reads and copies the DNA info onto RNA is called RNA polymerase
- The RNA POL
 - Binds at the promoter
 - Unwinds the DNA DH
 - Uses the template strand (3'-5') to build the RNA molecules based on the complementarity principle



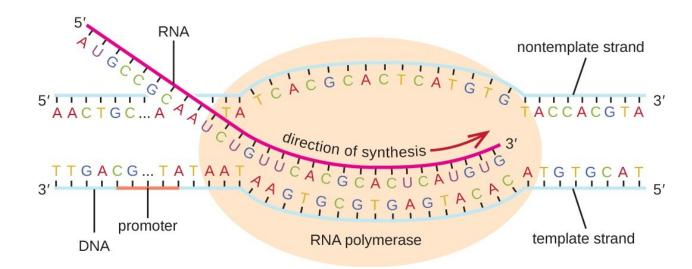
RNA polymerase – the transcription master

- The enzymes that reads and copies the info onto RNA is called RNA polymerase
- The RNA POL
 - Binds at the promoter
 - Unwinds the DNA DH
 - Uses the template strand (3'-5') to build the RNA molecules based on the complementarity principle
- The DNA strand that is not read is called non-template strand
 - it is often called coding strand
- This might seem confusing
 - The reason is that, ultimately, the sequence of the non-template strand is the same of the newly synthesized RNA (only with U in place of T)



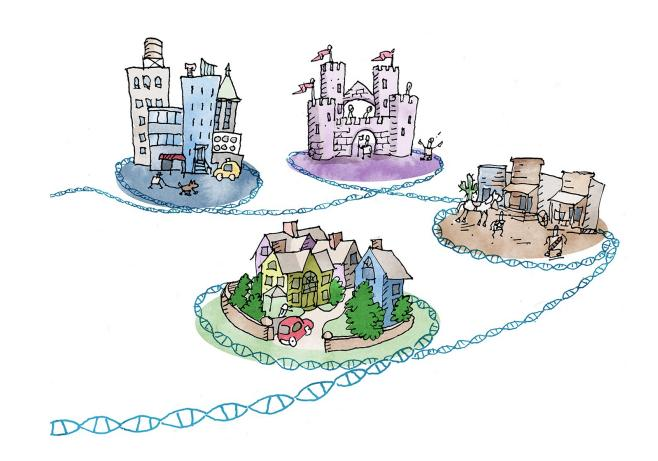
RNA polymerase – the transcription master

- RNA POL reads the template strand of DNA in the 3' to 5' direction in order to build the new RNA molecule in the 5' to 3' direction
- *i.e.*, the 5' end of the incoming nucleotide is added to the 3' end of the growing RNA chain



The RNA POL helpers – transcription factors

- RNA POL needs helpers to recognize promoters
 - Regulatory proteins that control the transcription process
- In eukaryotes, these proteins are called transcription factors
 - They help RNA POL in locating and binding to promoters



Transcription terminators

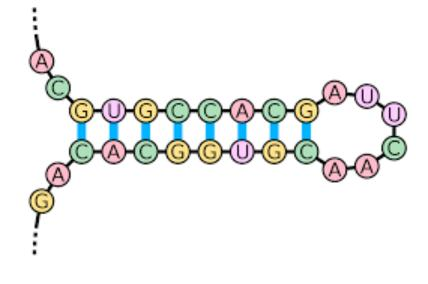
- Just like promoter sequences mark the beginning of genes, transcription terminators mark the end of genes
- Once the RNA POL reads in a terminator sequence, it
 - unbinds from the DNA template strand and
 - releases the newly synthesized RNA



Transcription terminators

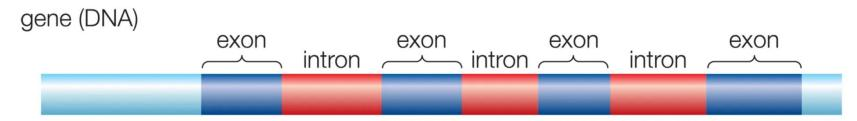
- Just like promoter sequences mark the beginning of genes, transcription terminators mark the end of genes
 - Once the RNA POL reads in a terminator sequence, it
 - unbinds from the DNA template strand and
 - releases the newly synthesized RNA
- A transcription terminator often contains a code that induces the corresponding synthesized RNA to fold back onto itself to form a hairpin loop (or stem-loop)
 - This structure knocks off the RNA POL from DNA, ending transcription





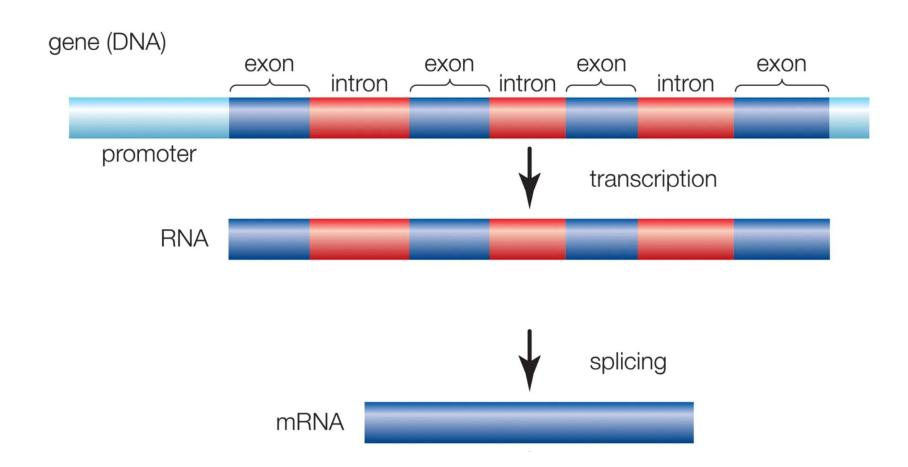
RNA processing in eukaryotes — a finishing touch

- The RNA just transcribed is not quite ready to be translated → it is not yet a true mRNA = messenger RNA
 - It is called pre-mRNA or primary RNA transcript
- To become an mRNA, the pre-mRNA must get read of all those gene sequences that do not codify for the corresponding protein = introns

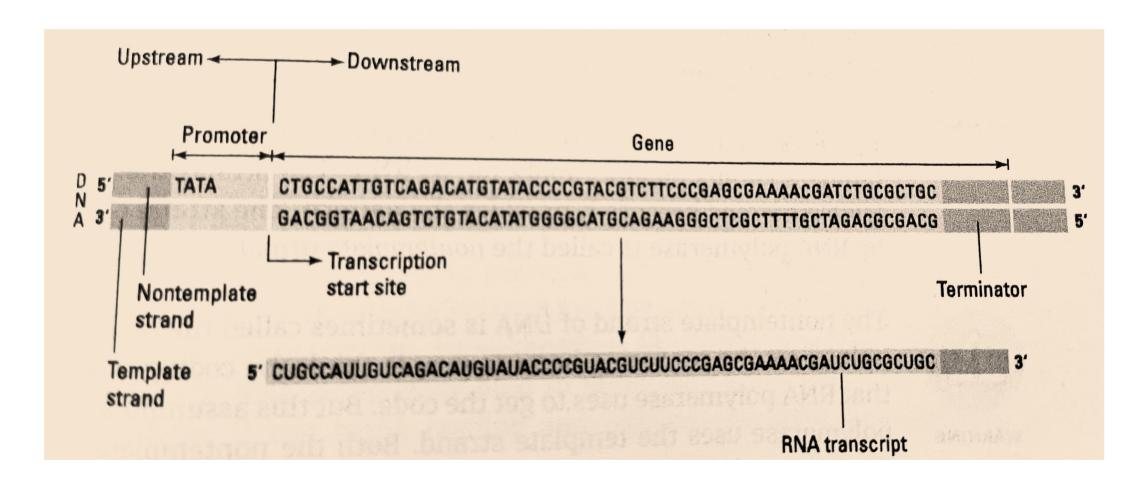


The final mRNA must be devoid of non-coding information (introns)

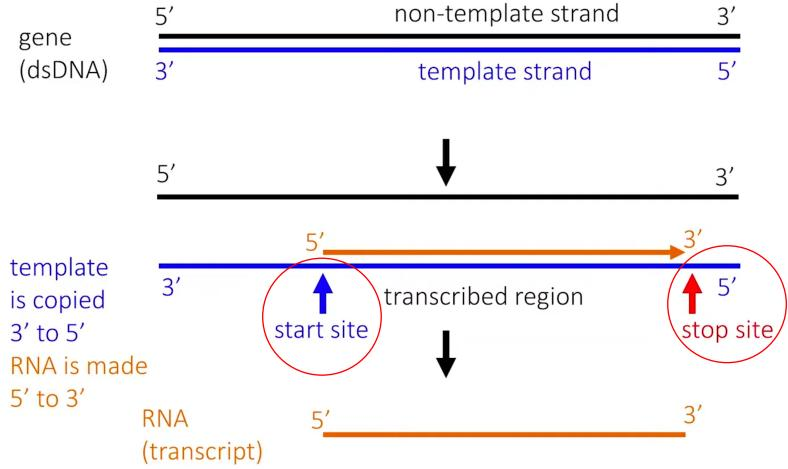
RNA splicing – from RNA to mRNA



Transcription – the basic recap



Transcription from specific strand/position



DNA transcription — ONLY THE BOTTOM STRAND

Complementary DNA strands are transcribed into different mRNAs

